How to Lead a Virtual Seder

Beth Schafer & Marisa Kaiser

Virtual Seder???



Goals of Today:

- Give us all permission that it is okay that is won't be like we always do it!
- Make this easy for you!
- How do you actually lead a Seder?
- Provide resources for you to be able to do so!
- Inspire some creativity!
- Share ideas and have fun!

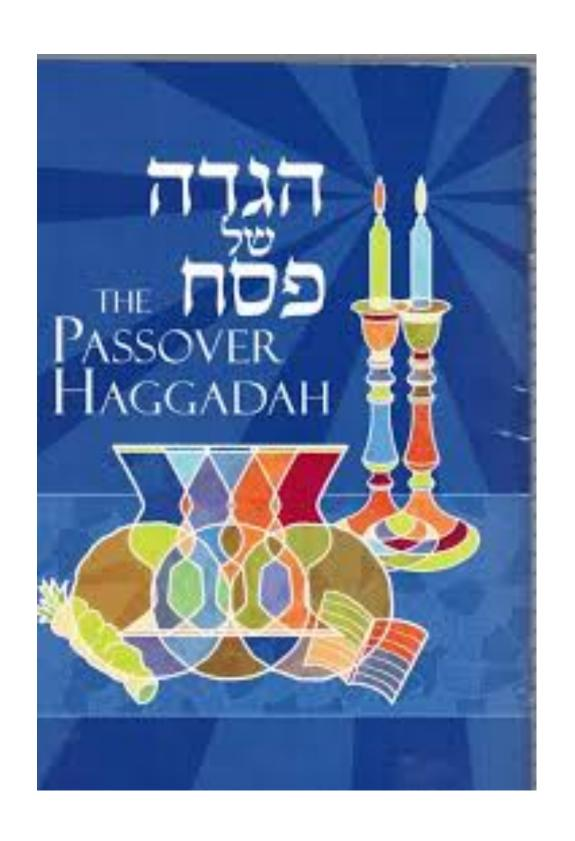
What is a seder?

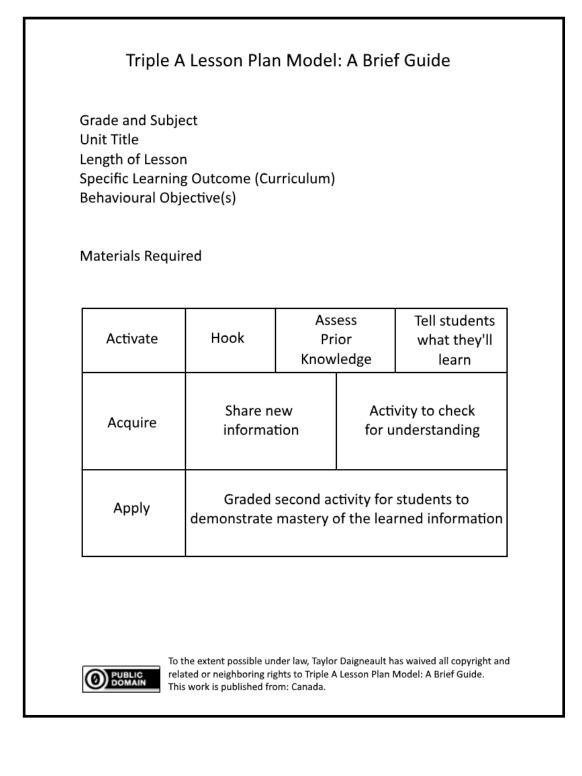
- A seder is a ritual meal
- A seder is about storytelling





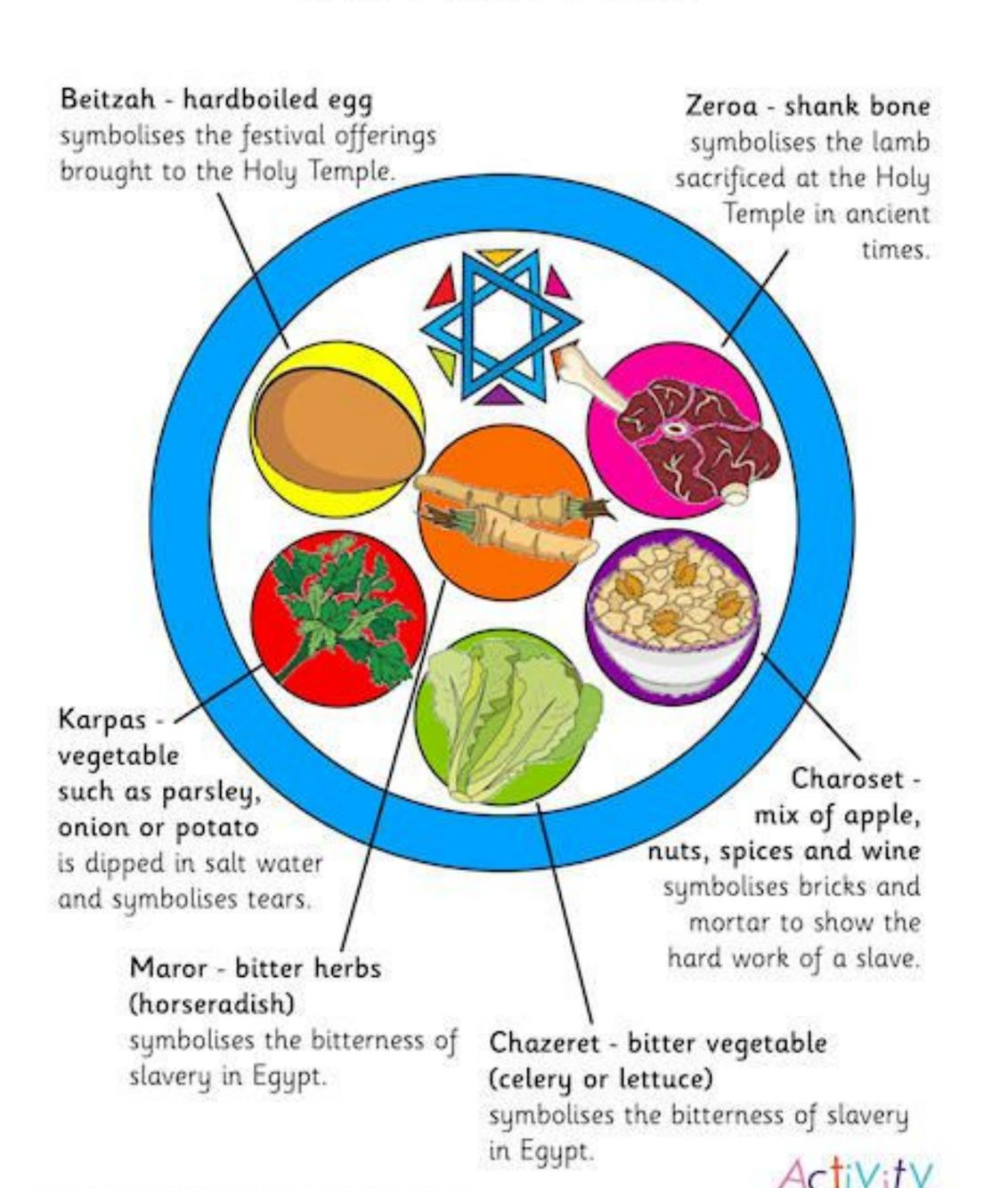
The Playbook - Haggadah





- Contains the order
- Contains the blessings
- Contains the story

The Seder Plate




The Symbols of Pesach - Roasted Lamb Bone



The roasted bone is called the *Pesach*. It recalls the lamb our ancestors sacrificed and ate in the days of the Temple. As a symbol on our seder plate, it reminds us that during the tenth plague, Adonai "passed over" the homes of the Israelites and spared their first born.

The Symbols of Pesach - Matzah



We eat *Matzah* to remind us how our ancestors had to leave Egypt in such haste that the dough for their bread did not have time to rise.

The Symbols of Pesach - Maror/Bitter Herb



We eat this *maror* to remind us how bitter the Egyptians made the loves of our ancestors by forcing them to be slaves.

The Story starts with Questions

- Questions elicit story telling
- We ask the questions to set up the telling of the narrative of the Exodus from Egypt
- We identify the types of people at the table so we can cater our telling to the audience in a way that they will BEST UNDERSTAND THAT THIS IS ABOUT US, NOT "THEM"

Ask Questions not in the Haggadah

- Let the story of your participants be shared by asking questions/prompts that elicit conversation
- Use current events, family history, etc. to spark conversation

order of the seder

```
Kadeish - blessing over wine
       קדש.
                Urchatz - ritual handwashing for seder
      ורָתַץ:
               Karpas - dipping green vegetable in salt water
      ברפס.
               Yachatz - breaking the middle matzah
        ינחץ.
               Magid - telling the story of Passover
       מגיד.
               Rachtzah - ritual handwashing for meal
      רֿחָצָה.
מוציא מצה.
               Motzi Matzah - blessing over meal and matzah
               Maror - dipping bitter herb in sweet charoset
       מרור.
       בונד.
               Koreich - eating matzah and bitter herb
 שלחו עורד.
               Shulchan Oreich - Eating the meal
       לכון.
                Tzafun - finding and eating the Afikomen
       יבְרֵדְ.
                Bareich - saying Grace after meal
       הלל.
                Hallel - Singing songs of praise
      נרְצָה.
               Nirtzah - Ending the seder and thinking of the future
```

112agío

מגיד

D_4	11
	IVI

TZFARDAYA

KINIM

AROV

DEVER

SH'CHIN

BARAD

ARBEH

CHOSHECH

MAKAT B'ROCHOT

7

צפַרדע

כִמִים

עָרוּב

ָּבָּר בָּבָּר

שהיך

בָּרָד

אַרבָּה

חשָׁר

מַכַת בְכוּרוּת

BLOOD

FROGS

LICE

BEASTS

CATTLE DISEASE

BOILS

HAIL

LOCUSTS

DARKNESS

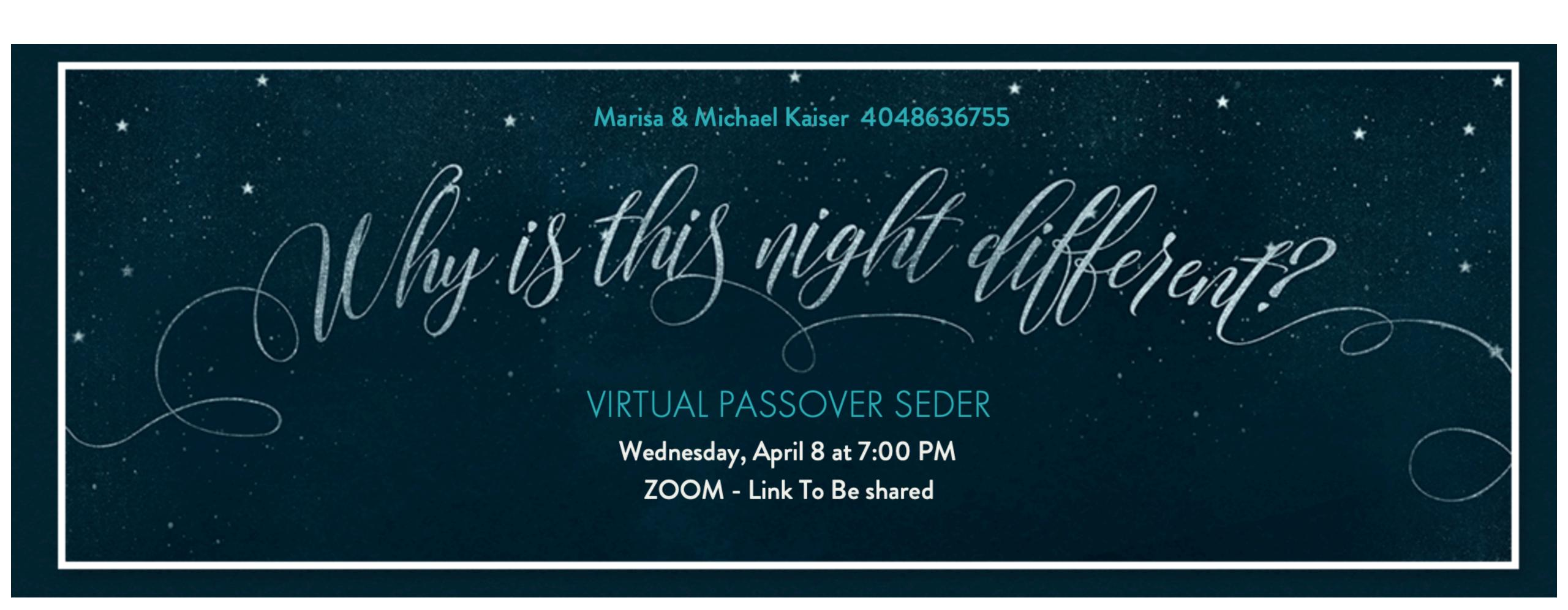
DEATH OF THE FIRST BORN

Barebones Seder

- Light Candles and recite Kiddush
- Ask Questions
- Tell story of Passover, or have meaningful conversation
- Offer Gratitude
- Eat

Leader - TTTE Is a GUIDE

Invite People to Join Your Virtual Seder




Open a Zoom Account!

https://images.shulcloud.com/1203/uploads/Virtual-Learning/ZOOMslides.pdf



Tips and Tricks for How to Host a Virtual Meeting or Get-Together on Zoom

Choose a Haggadah!



https://www.haggadot.com







Get Everyone Involved! We are all in this together!

Use the Technology!

Videos



<u>The Maccabeats -</u> <u>Dayenu - Passover</u>

Maccabeats

YouTube - Mar 30, 2015



The Passover Seder: What to Expect

BimBam

YouTube - Mar 29, 2017



Passover Funk "Uptown Funk" PARODY

AishVideo

YouTube - Mar 25, 2015

google.com

It's all about setting...



- Set up your computer or device - check camera position!
- Log in Early
- Set your table!
- Play music in background!





TRADITIONS!